



PAK SUZUKI MOTOR CO. LTD.

Head Office Karachi:

DSU-13, Pak Steel Industrial Estate, Bin Qasim, Karachi. Call Centre: 111-SUZUKI (021-111-789-854) Tel: 34723551-58 Fax: 34723521-3 E-mail: customercentre@paksuzuki.com.pk Website: www.suzukipakistan.com

Regional Office South: Plot No. 49-B, Block No. 6,

PECHS, Main Shahrah-e-Faisal, Karachi. Tel: 021-34541101-02

Regional Office Central Punjab: 1st Floor, Silver Star Mall. Fortress Stadium, Lahore.

Tel: 042-36688853-54

Regional Office South Punjab:

Tel: 061-4586489, 4516491 Fax: 061-4581353

United Mall. Abdali Road. Multan.

Office No. 402, 4th Floor

Suzuki Pakistan Suzuki Pakistan Suzuki Pakistan Suzuki Pakistan

Regional Office North:

3rd Floor Malhi Plaza, Opp. Ministry of Defence, Production Building, Murree Road, Rawalpindi, Cantt. Tel: 051-5130229-31 Fax: 051-5130232



TEMPTATION...





EXTERIOR	0
INTERIOR	18
PERFORMANCE	.34
SAFETY	.46
DRIVING AMENITIES.	52
ACCESSORIES	60











ALLOY WHEELS

Polished alloys add to the appeal of your Swift, allowing the suspension to follow terrain more easily, providing you with a better grip and a sporty look.

KEYLESS SMART ENTRY

Proximity alerts your car even when you have the remote in your pocket. Enjoy your new favourite no-contact sport!



BACK DOOR HANDLES

Pillar mounted back door handles, crafted for people with an eye for style, give your Swift that sporty vibe.



Two-tone colour SWIFT demands respect





















STYLISH, FUNCTIONAL, REFINED SEATING

Slide in behind the wheel and you'll see the clean, elegant lines and attention to detail that gives a more comfortable and efficient driving experience. The cylindrical gauges, cockpit-like center console give a feeling of confidence before you even start the engine.

ABSOLUTE CONTROL WITH HEIGHT ADJUSTMENT

Pull up or push down the adjustment lever to raise or lower the seat according to your preference.









Enjoy music and respond to or make calls conveniently, connect your phone to the infotainment system through Bluetooth.

NAVIGATION SYSTEM

Explore new routes with your Suzuki Swift's navigation system. Always know where you are and where you're headed.

INDEPENDENT SIM CONNECTION

Give your Suzuki Swift its own connection, without any hassle and complicated controls. Simply add a sim to the infotainment system.

9 INCH SCREEN

Sporting the largest screen in the category, 9 inches of screen-real-estate means a clearer, enhanced display.

MORE WIRELESS CONNECTIONS AND SCREEN MIRRORING

Functions beyond just music and calling, connect your Android or Apple smartphones to the infotainment system for screen mirroring.

ULTRA-SMOOTH SPEEDY EXPERIENCE

Octa-core processor with 4GB RAM

















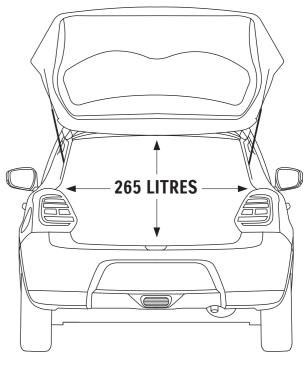












SPACE THAT'S STYLISH YET SENSIBLE

An evolution in vehicle packaging allows your Swift to meet the needs of drivers who want both style and space. 265 liters of extra allowance in the cabin and luggage space goes a long way.

Maximize the joy of pursuing your hobbies or in simply having more space for fun.









The racecar-like D-shaped steering wheel, front seats that firmly hold, and a centre console angled toward the driver, help form a sporty and quality environment that unifies car and driver.



A HEART-THROBBING DRIVING PULSE AND **UNCOMPROMISING FUEL EFFICIENCY**

Quick and expansive acceleration. WT technology for excellent

VARIABLE VALVE TIME (VVT)

VVT technology provides an enhanced engine performance by varying the time engine vales stay open. This ensures better fuel consumption and minimal exhust emissions, so fuel is burned more cleanly and efficiently.

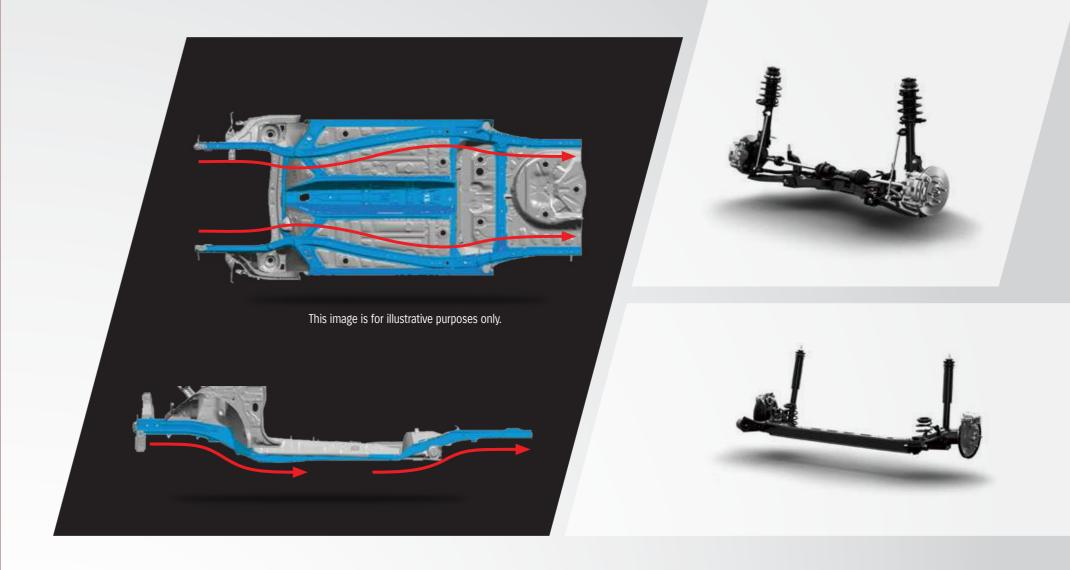
1.2 PETROL ENGINE - MORE POWERFUL

Heightened compression ratio results in better thermal efficiency for powerful driving. Knocking, is suppressed by the engine's augmented cooling performance. Fuel combustion has been enhanced, friction has been reduced and efforts have been made to make the engine light and compact.










LIGHTNESS AND STRENGTH FOR ENHANCED FUNDAMENTAL PERFORMANCE

The HEARTECT next-generation platform features a high-rigidity frame that contributes to crash safety, and the frame's continuous and smoothly curving shape with fewer joints effectively disperses impact energy in case of a collision. As part of HEARTECT, a newly designed suspension, both up-front and in the rear, underpins a nimble driving experience, providing both the linear steering control for which the all-new Swift is known, and a ride quality that is solid yet supple and comfortable.

42

LIGHT AND HIGHLY RIGID BODY FOR AGILE DRIVING AND GOOD FUEL ECONOMY

Extensive use of high-tensile steel and ultra-high-tensile steel such as in the upper body and underbody, achieves both lightness and high rigidity for enhanced driving pleasure and excellent fuel economy.





MINIMUM TURNING RADIUS OF 4.8M FOR EASIER MANEUVERABILITY

Use of the new platform allows for an impressive turning angle, resulting in a turning radius of only 4.8m. Enabling small turns on narrow streets and in tight parking spaces.





SAFETY that's reliable



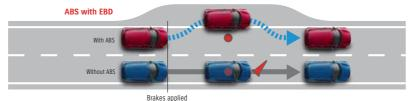
INJURY MITIGATION BODY FOR PEDESTRIAN SAFETY

Pedestrian safety has also been thoroughly considered. Such features as an impact-absorbing bonnet, wiper system and front bumper are designed to mitigate pedestrian head and leg injuries in the event of a collision.



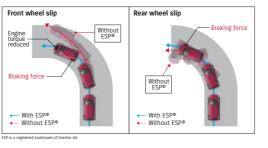
ABS + EBD FOR SUPPORTING DRIVE BRAKING

Suzuki Swift assures the safety of drivers, with Anti-Lock Braking System. ABS ensures safety in case of sudden emergency brakes and along with Electronic Brakeforce Distribution (EBD), distributes the force of braking automatically on all wheels separately, to avoid collision and also increase vehicle traction while on road.



ESP CONTROL

Should the wheels lose traction, ESP (Electronic Stability Program) control automatically adjusts the engine and brakes to help keep the driver in control.



HILL HOLD CONTROL

Your Suzuki Swift is focused on serving your needs to exactly the right degree.





CAR ALARM

A robust car alarm system provides security against unauthorized access.



ISOFIX STANDARD

ISOFIX child seat mount which ensures a firm tethering of the seat and provides absolute protection for your child.

6 OCCUPANT-PROTECTIVE SRS AIRBAG SYSTEM FOR COLLISION SAFETY

Your protection is top priority for the Suzuki Swift which comes fitted with 6 power-packed SRS airbags











Booming surround sound system in the front and rear creates just the mood needed for a fun drive with your squad.

Designed with elegant side mirrors that are retractable and adjustable at the touch of a button. Fitted with turning side lamps that pivot, allow the driver to feel absolute control.

Designed to give you optimized support and ultimate convenience while parking.

REAR VIEW CAMERA

A wide view angle provides you with increased visibility when backing out of a driveway or a car park. It indicates the projected trajectory of your vehicle for added safety.



Serving your needs to exactly the right degree. The climate control panel allows intuitive operation with easy recognition through the use of a high-contrast LCD on the GLX grade.







MAJOR EQUIPMENT

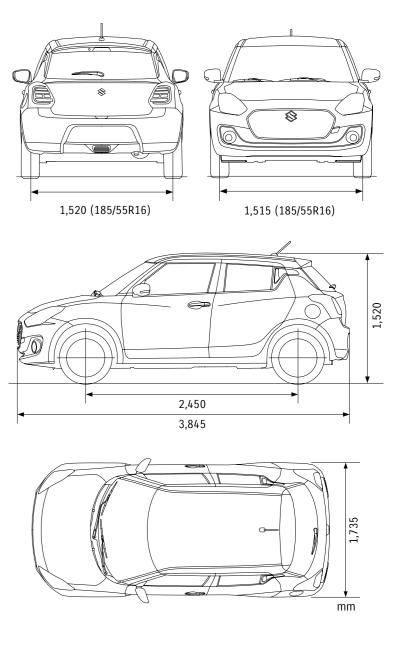
Model		Suzuki Swift		
Variant		GL	GL (CVT)	GLX (CVT)
Drive	FF	2WD	2WD	2WD
Exterior				
Outside door handles	Silky Silver, Solid White, Mineral Gray	Body Colour	Body Colour	Chrome
Outside door nandies	Phoenix Red, Cerulean Blue, Black	Black	Black	Chrome
ORVM (Outside Rear view mirror)	Body colour	S	S	S
Visibility				
Head Lamp	Halogen Multi-reflector	S	S	-
nead Lamp	LED projector	-	-	S
Head lamp leveling device	Manual	S	S	S
Automatic head lamp		S	S	S
DRL	*LED (Mounted on front bumper)*	S	S	-
	LED (Integrated in H/L)	-	-	S
Front and rear fog lamp	Bulb	S	S	S
High mount stop lamp	LED	S	S	S
Rear combination lamp	LED	S	S	S
Rear camera		-	-	S
Wiper	Front: 2 speeds (low,high) + adjustable intermittent	S	S	S
	Rear: Intermittent	S	S	S
	Electrical adjust	S	S	S
ORVM (Outside Rear view mirrors)	Electrical fold (retractable)	-	-	S
minuts)	With built-in turn signal lamp	-	-	S
Steering and Instrument Pane	i			
	Electric	S	S	S
Dower steering	Tilt-adjust	S	S	S
Power steering	Telescopic	-	-	S
	Hands-free & Audio controls switch	-	-	S
9 inches infotainment system		S	S	S
Rear defogger switch		S	S	S
Tachometer		Analogue	Analogue	Analogue
Fuel meter		Bar	Bar	Needle
Information Display integrated into meter culster	Instant fuel economy, Driving time, Speed, Range, Average fuel economy, Average speed	-	-	S
Driving Amenities				
Window opening	Front-Electric (with driver side anti-pinch technology)	S	S	S
	Rear-Electric	S	S	S
Smart trunk opener		-	-	S
Central door locking switch	Driver	S	S	S
Light-off & key reminder		S	S	S
	Manual	S	S	-
Air Conditioner	Automatic	-	-	S
Puncture repair kit	1	S	S	S
Spare tyre kit		S	S	S

Variant		GL	GL (CVT)	GLX (CVT)
Cruise control		-	-	S
Sports mode		-	S	S
	Front Speakers x 2	S	S	S
Audio	Rear Speakers x 2	-	-	S
	Antenna (Roof) Micropole	S	S	S
Kaulaaa aatuu	Remote control door opening / locks	S	S	S
Keyless entry	Smart keyless entery	-	-	S
Keyless push start		-	-	S
Interior				
Door bottle holders	Front Door (1000ml)	S	S	S
Soc. Bottle Holdeld	Rear door (600ml)	S	S	S
Door trim pocket	Front/Rear	S	S	S
Inside door handle	Chrome plating	-	-	S
Gear Shift knob	With ornament	Piano Black	Piano Black	Piano Black
Inside rearview mirror	Manual dimming	S	S	S
Foot rest	Driver	-	S	S
Cup holder	Front	2	2	2
oup notaci	Rear	1	1	1
Luggage area light		S	S	S
Accessory socket		S	S	S
Sun visor	Driver & Passenger: with ticket holder and varity mirror	S	S	S
Room lamp	Roof Front (3-position)	S	S	S
Seats				
Front Seat	Headrest	Separate Type	Separate Type	Separate Type
Front Seat	Height adjuster (Driver)	S	S	S
Rear Seat	Headrest	S	S	S
Safety and Security				
Safety and Security Childproof rear door locks	Rear door	S	S	S
	Rear door	S S	S S	S S
Childproof rear door locks Rear Seat ISOFIX Anchor	Rear door Driver	S S		S S
Childproof rear door locks		S	S	S
Childproof rear door locks Rear Seat ISOFIX Anchor	Driver	S S	S S	S S
Childproof rear door locks Rear Seat ISOFIX Anchor Front airbag	Driver Passenger	S S S	S S S	S S S
Childproof rear door locks Rear Seat ISOFIX Anchor Front airbag Side airbags	Driver Passenger	\$ \$ \$ \$	\$ \$ \$ \$	\$ \$ \$ \$
Childproof rear door locks Rear Seat ISOFIX Anchor Front airbag Side airbags Curtain airbags	Driver Passenger	\$ \$ \$ \$ \$	\$ \$ \$ \$ \$	\$ \$ \$ \$ \$
Childproof rear door locks Rear Seat ISOFIX Anchor Front airbag Side airbags Curtain airbags ABS with EBD	Driver Passenger	\$ \$ \$ \$ \$ \$ \$ \$ \$ \$ \$ \$ \$ \$ \$ \$ \$	\$ \$ \$ \$ \$ \$ \$ \$ \$ \$ \$ \$ \$ \$ \$ \$ \$ \$ \$	\$ \$ \$ \$ \$ \$ \$ \$ \$ \$ \$ \$ \$ \$ \$ \$ \$ \$ \$
Childproof rear door locks Rear Seat ISOFIX Anchor Front airbag Side airbags Curtain airbags ABS with EBD ESP	Driver Passenger Front	\$ \$ \$ \$ \$ \$ \$ \$ \$ \$ \$ \$ \$ \$ \$ \$ \$ \$ \$	\$ \$ \$ \$ \$ \$ \$ \$ \$ \$ \$ \$ \$ \$ \$ \$ \$ \$ \$	\$ \$ \$ \$ \$ \$ \$ \$ \$ \$ \$ \$ \$ \$ \$ \$ \$ \$ \$
Childproof rear door locks Rear Seat ISOFIX Anchor Front airbag Side airbags Curtain airbags ABS with EBD ESP Parking sensors	Driver Passenger Front Rear Driver & Passenger (3-point ELR seatbelts with force limiter and shoulder	\$ \$ \$ \$ \$ \$ \$ \$ \$ \$ \$ \$ \$ \$ \$ \$ \$ \$ \$	\$ \$ \$ \$ \$ \$ \$ \$ \$ \$ \$ \$ \$ \$ \$ \$ \$ \$ \$	\$ \$ \$ \$ \$ \$ \$ \$ \$ \$ \$ \$ \$ \$ \$ \$ \$ \$ \$
Childproof rear door locks Rear Seat ISOFIX Anchor Front airbag Side airbags Curtain airbags ABS with EBD ESP Parking sensors	Driver Passenger Front Rear Driver & Passenger (3-point ELR seatbelts with force limiter and shoulder height adjuster)	\$ \$ \$ \$ \$ \$ \$ \$ \$ \$ \$ \$ \$ \$ \$ \$ \$ \$ \$	\$ \$ \$ \$ \$ \$ \$ \$ \$ \$ \$ \$ \$ \$ \$ \$ \$ \$ \$	\$ \$ \$ \$ \$ \$ \$ \$ \$ \$ \$ \$ \$ \$ \$ \$ \$ \$ \$
Childproof rear door locks Rear Seat ISOFIX Anchor Front airbag Side airbags Curtain airbags ABS with EBD ESP Parking sensors	Passenger Front Rear Driver & Passenger (3-point ELR seatbelts with force limiter and shoulder height adjuster) Rear (3-point ELR - side & centre)	\$ \$ \$ \$ \$ \$ \$ \$ \$ \$ \$ \$ \$ \$ \$ \$ \$ \$ \$	\$ \$ \$ \$ \$ \$ \$ \$ \$ \$ \$ \$ \$ \$ \$ \$ \$ \$ \$	\$ \$ \$ \$ \$ \$ \$ \$ \$ \$ \$ \$ \$ \$ \$ \$ \$ \$ \$
Childproof rear door locks Rear Seat ISOFIX Anchor Front airbag Side airbags Curtain airbags ABS with EBD ESP Parking sensors Seat belts	Passenger Front Rear Driver & Passenger (3-point ELR seatbelts with force limiter and shoulder height adjuster) Rear (3-point ELR - side & centre)	\$ \$ \$ \$ \$ \$ \$ \$ \$ \$ \$ \$ \$ \$ \$ \$ \$ \$ \$	\$ \$ \$ \$ \$ \$ \$ \$ \$ \$ \$ \$ \$ \$ \$ \$ \$ \$ \$	\$ \$ \$ \$ \$ \$ \$ \$ \$ \$ \$ \$ \$ \$ \$ \$ \$ \$ \$
Childproof rear door locks Rear Seat ISOFIX Anchor Front airbag Side airbags Curtain airbags ABS with EBD ESP Parking sensors Seat belts Immobiliser	Passenger Front Rear Driver & Passenger (3-point ELR seatbelts with force limiter and shoulder height adjuster) Rear (3-point ELR - side & centre)	\$ \$ \$ \$ \$ \$ \$ \$ \$ \$ \$ \$ \$ \$ \$ \$ \$ \$ \$	\$ \$ \$ \$ \$ \$ \$ \$ \$ \$ \$ \$ \$ \$ \$ \$ \$ \$ \$	\$ \$ \$ \$ \$ \$ \$ \$ \$ \$ \$ \$ \$ \$ \$ \$ \$ \$ \$

MAJOR SPECIFICATIONS

Variant			GL	GL (CVT)	GLX (CVT)
Dimension					
Overall length		mm		3,845	'
Overall width		mm	1,735		
Overall height		mm	1,520		
Wheelbase		mm	2,450		
	Front	mm		1,515	
Tread	Rear	mm	1,520		
Ground clearance		mm		160	
Turning radius		m		4.8	
Curb weight		kg	865	895	905
Laden Weight		kg		1365	
Front Axle Weight		kg	530	560	565
Rear Axle Weight		kg 335 335 340		340	
Capacity					
Fuel Tank Capacity		L	37	37	37
Seating Capacity			5	5	5
Engine					
-	Type (VVT)*			K12M	
	Valve mechanism		0	OHC 16 Valve VV	Т
	Piston displacement (cc)		1,197		
	Bore x stroke (mm)		73.0×71.5		
Engine	Compression ratio		11		
	Maximum output (kW/rpm)		61/6,000		
	Maximum torque (N *m/rpm)		113/4,200		
	Fuel tank capacity (L)			37	
Chassis					
Wheel	16 inches Alloy wheels (Polished/P + Center wheel cap	ainted)	Painted	Painted	Polished
	Front ventilated disc		S	S	S
Brakes	Front ventilated disc Rear drum		S S	S S	S S
Brakes Suspension	Rear drum		S	S	S
	Rear drum Front (MacPherson strut)		S S	S S	S S
Suspension	Rear drum Front (MacPherson strut)		S S S	S S S	S S S
Suspension Tyre size	Rear drum Front (MacPherson strut)		S S S	S S S	S S S
Suspension Tyre size Transmission	Rear drum Front (MacPherson strut)		S S S 185/55R16	S S S 185/55R16	S S S 185/55R16
Suspension Tyre size Transmission	Rear drum Front (MacPherson strut) Rear (Twist-beam)		S S S 185/55R16	S S S 185/55R16 CVT 4.006 ~ 0.550	S S S 185/55R16 CVT 4.006 ~ 0.550
Suspension Tyre size Transmission	Rear drum Front (MacPherson strut) Rear (Twist-beam)		S S S 185/55R16 5MT 3.545	S S S 185/55R16	S S S 185/55R16 CVT 4.006 ~ 0.550
Suspension Tyre size Transmission	Rear drum Front (MacPherson strut) Rear (Twist-beam) 1st 2nd		S S S 185/55R16 5MT 3.545 1.904	S S S 185/55R16 CVT 4.006 ~ 0.550 (LOW:4.006 ~ 1.001, HIGH:2.200 ~	S S S 185/55R16 CVT 4.006 ~ 0.550 (LOW:4.006 ~ 1.001, HIGH:2.200 ~
Suspension Tyre size Transmission Type	Rear drum Front (MacPherson strut) Rear (Twist-beam) 1st 2nd 3rd		S S S 185/55R16 5MT 3.545 1.904 1.240	S S S 185/55R16 CVT 4.006 ~ 0.550 (LOW:4.006 ~ 1.001,	S S S 185/55R16 CVT 4.006 ~ 0.550 (LOW:4.006 ~ 1.001,
Suspension Tyre size Transmission Type	Rear drum Front (MacPherson strut) Rear (Twist-beam) 1st 2nd 3rd 4th		S S S 185/55R16 5MT 3.545 1.904 1.240 0.914	S S S 185/55R16 CVT 4.006 ~ 0.550 (LOW:4.006 ~ 1.001, HIGH:2.200 ~	S S S 185/55R16 CVT 4.006 ~ 0.550 (LOW:4.006 ~ 1.001, HIGH:2.200 ~

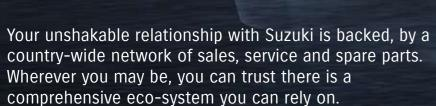
^{*}variable valve timing



PAK SUZUKI MOTOR CO. LTD. reserves the right to change, without notice, prices, colors, materials, equipments, specifications & models and also to discontinue the models

* Some pictures used in this brochure are of international models







LARGEST DEALERSHIP NETWORK

Find 168 outlets in 91 cities.



WARRANTY
Enjoy 3 years or 60,000 km warranty.



EXTENDED WARRANTYPeace of mind with complementary services.



GENUINE SPARE PARTS

Convenience of easy availability of spare parts, nationwide.



LARGEST SERVICE SHOP GRID

Experience the country's largest service shop network.



FIRST TWO FREE SERVICES

Get the first two services absolutely free.



SUZUKI ROADSIDE ASSISTANCE

Always ready to support in case of a car breakdown, our technically equipped, highly trained staff is one you can count on.